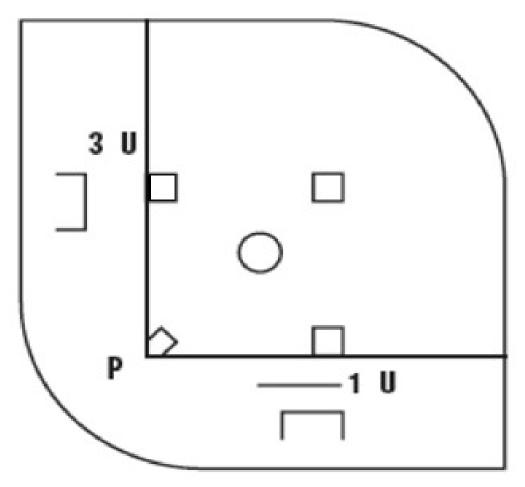
3 Man Softball Umpire Mechanics



Three Umpire System

The three umpire system is a wonderful system to work. It provides many luxuries and advantages over the two umpire system. There are times, especially at third base, where the umpire may need to take only one or two steps to get the best position. Learn each position. Use disciplined and controlled movements. Know why you move and make all your moves efficient.

The umpire closest to the interference or obstruction is responsible for calling it. Before EVERY pitch, remind yourself of and prepare yourself for, what you will do on the next batted ball or the next play.

Ask yourself in advance:

What is my area of fly ball coverage? Where do I go if my partner chases? Where do I go on a hit to the infield? Where do I go on a hit to the outfield? Where do I go on a pick-off or steal?

General Rules of the Three Man System

If you deviate, you must communicate If you go out you must communicate If you go out, you stay out until the play is completely over and time is called Unless an umpire goes out down a line, the plate umpire will call all fair/foul balls

The umpire that lands up home is the one who calls time You move in a clockwise position Always practice the "Safety valve" method while moving in rotation Eye contact must be made and when play is over, officials will hustle back to their positions simultaneously The third base umpire brushed off the pitchers plate with his/her back toward the outfield Runners are "boxed in ", with few exceptions Unless an umpire goes out, the plate official has no tag up responsibilities The plate umpire has no responsibility in calling a runner leaving too soon on a pitch

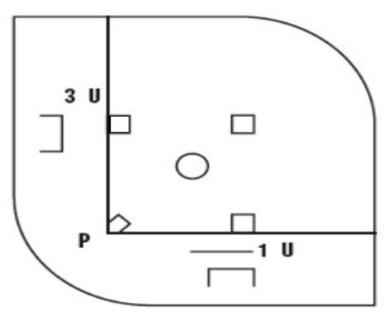
Starting Positions

THREE UMPIRE MECHANICS

A Quick Study of the Basics Starting Positions

There are only three different positions you will ever be in at the start of the pitch

- I. Standard position
- 2. Rotated position
- 3. Counter-rotated position



Starting Positions

I. Standard Starting Position

A.Use when there are no runners on

P: behind the plate.

1U & **3U:** 12-15 feet down and close to the line, completely in foul territory in an upright, standing position.

As the pitch is delivered, 1U and 3U take no more than two steps forward, ending in a ready-set position or on the proper push foot (the outside foot).

Standard

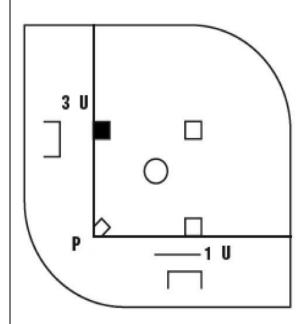
B.Use when there is a runner on third base only

Standard

P: behind the plate.

1U: 12-15 feet down and close to the line completely in foul territory in an upright standing position OR in a set position. I f standing, as the pitch is delivered, take no more than two steps forward, ending in a ready-set position or on the proper push foot (the outside foot).

3U: in a set position 4-6 feet down the line, completely in foul territory. 3U is facing the plate and may be a step or so perpendicularly off the line.



Starting Positions

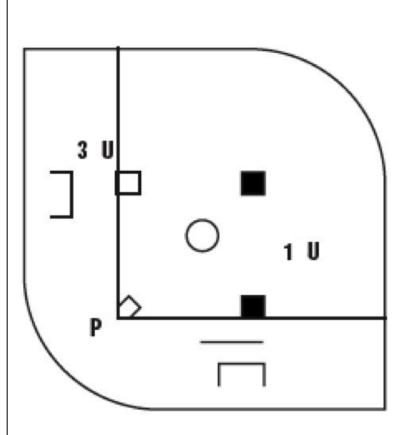
2. Rotated Starting Position A. Use when there is a runner on first base only P: behind the plate. 1U: in a set position 4-6 feet down and on the line, completely in foul territory, facing the plate. 3U: facing the plate in a set position 8-10 feet beyond second base on an imaginary line extending straight out towards

right-center field from second base

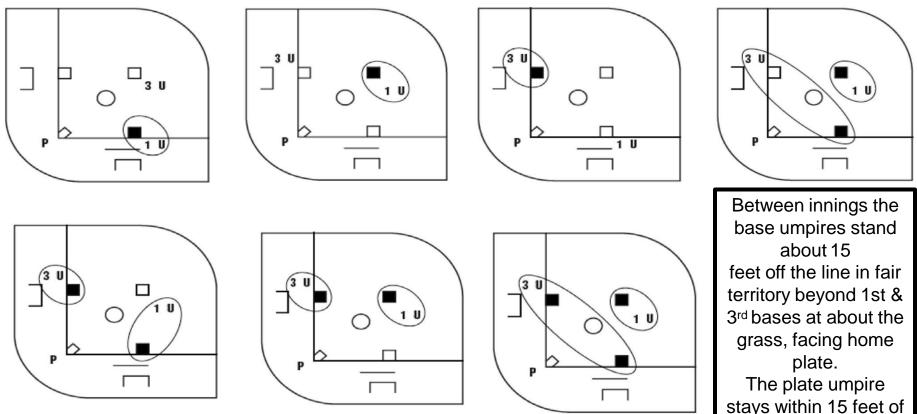
Rotated

Counter-rotated Starting Position

A. Use in every situation other than no one on, runner on first only or runner on third only as in I and 2 above **PU:** behind the plate **1U:** in a set position somewhere in the 30 feet between 15 feet from first base and 15 feet from second base. usually behind the second baseman, and optimally, no more than 15 feet from the baseline and facing the plate. **3U:** facing the plate in a set position 6-8 feet (depending on where the runners are) down and on the line from third base. With a runner on third, 3U may be a few steps perpendicularly off the line but still facing the plate. In this starting position, there is no rotation during the play.



Umpire Responsibilities for Runners Leaving Before the Pitch is Released



The plate umpire stays within 15 feet of home plate usually facing the team that is coming to bat.

How and When Umpires Rotate

Umpires always rotate in a clockwise motion

- I. Full Rotation
- 2. Partial Rotation

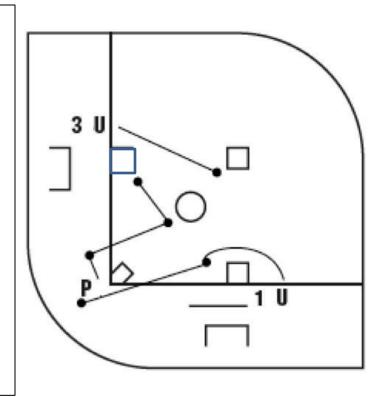
1. Full Rotation

A. Use when in the Standard Starting Position with no one on
 P: move out to in front of the pitching circle and as the runner approaches second base, move to a primary position8-10 feet from third base.

1U: pivot inside the diamond 10 feet beyond the baseline and about 10 feet away from the foul line. See the batterrunner

touch first base. When the runner advances beyond second base, move to a point-of-the-plate holding position at home. Adjust to the play.

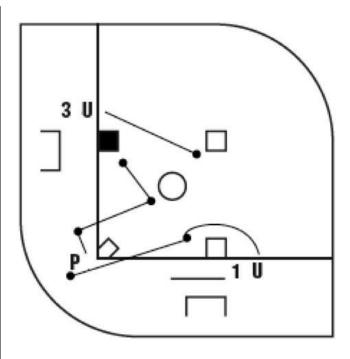
3U: move straight into the diamond to a primary position 8-10 feet from second base. When 1U rotates to the plate, 3U is responsible for all plays at first or second.



How and When Umpires Rotate

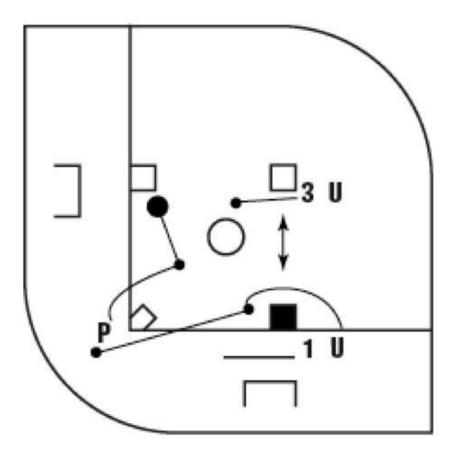
B. Use when in the Standard Starting Position with a runner on third only AND THAT RUNNER WILL SCORE WITH NO PLAY ON **HER/HIM** – if there is ANY chance of a play at 3rd, 3U must stay there and 1U must take BR to 2nd. **P:** see R3 touch home, then move out to in front of the pitching circle and as the BR approaches second base, move to a primary position 8-10 feet from thirdbase. **1U:** pivot inside the diamond 10 feet beyond the baseline and about 10 feet away from the foul line. See BR touch first. When the BR advances beyond second base, move to a point-of-the-plate holding position at home. Adjust to play. 3U: move straight into the diamond to a primary position 8-10 feet from second base. When 1U rotates to the plate, 3U

is responsible for all plays at first or second.



Partial Rotation – Only the P and I U Rotate

A. Use when in the Rotated Starting Position No umpire is ever part of a rotation if his/her starting position is off the line PU: move out towards the pitching circle and as the R1 approaches second base, move to a primary position 8-10 feet from third base. **1U:** pivot inside the diamond 10 feet beyond the baseline and about 10 feet away from the foul line. See BR touch first. When R1 advances beyond second base, move to a point-of-the-plate holding position at home. Adjust toplay. **3U:** pivot inside the diamond to a primary position 8-10 feet from second base and see R1 touch second. When 1U rotates to the plate, 3U is responsible for all plays at first and second.



Fly Ball Coverage - Chasing

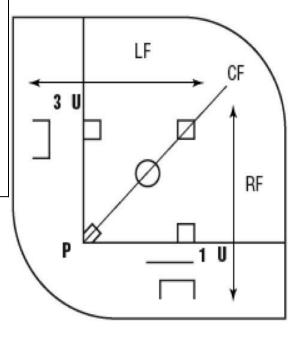
From the Standard Starting Position

Chase when:

I.

Ball is close to fence More then one fielder is going for the ball It looks like trouble:

> Short Hop Back Pedaling Diving



Fly Ball Coverage - Chasing

2. From the Rotated Starting Position

Chase when:

Ball is close to fence More then one fielder is going for the ball It looks like trouble:

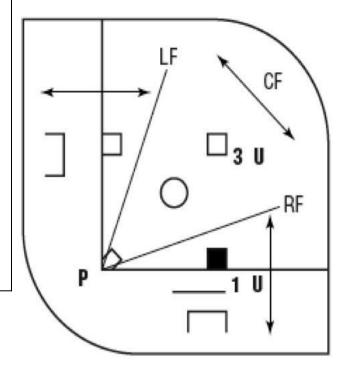
Short hop Back pedaling

Diving

Chase parallel to the flight (path) of the ball

UNLESS you will need to judge fair/foul.

If you will need to judge fair/foul, chase down the line. Always be stopped to see the catch/no catch and to render your judgment.



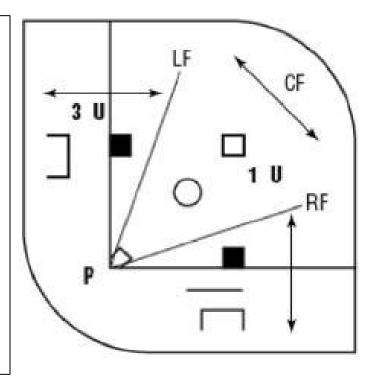
Fly Ball Coverage - Chasing

3. From the Counter-rotated Starting Position

When an umpire chases, we are working with two umpires. Usually, but not always, we revert to the two umpire system.

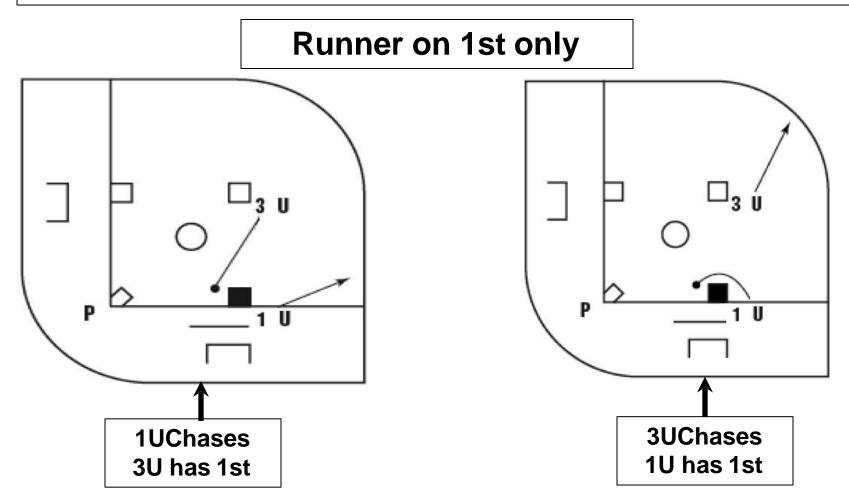
For instance, when 1U chases with no one on, P covers 1st and 3U rotates into 2nd. When the BR advances to 2nd, P goes back to the plate and 3U takes the runner to 3rd if needed.

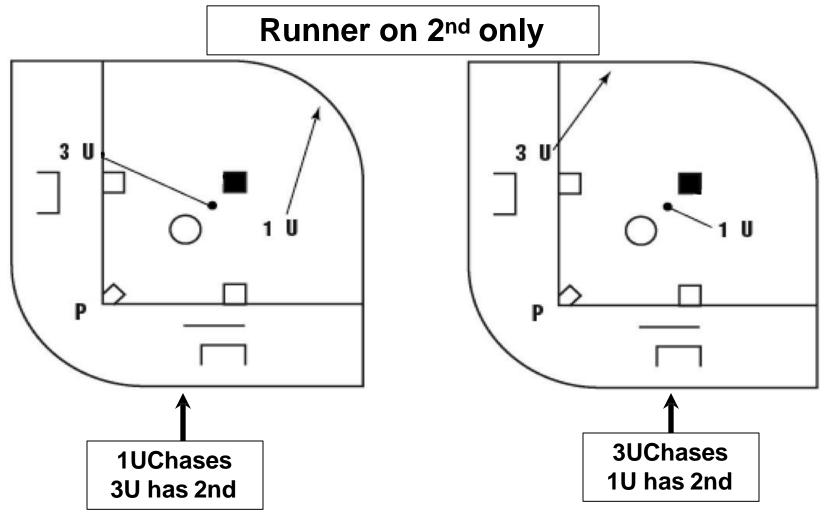
In this starting position, there is no rotation during the play.

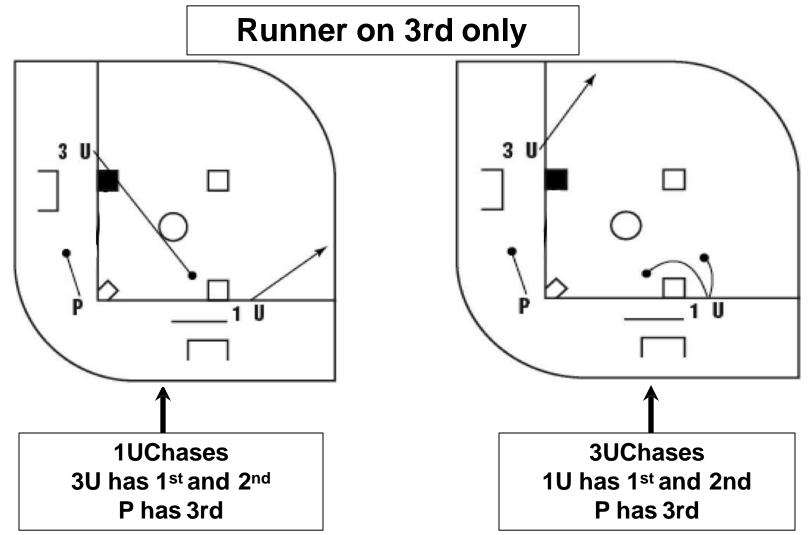


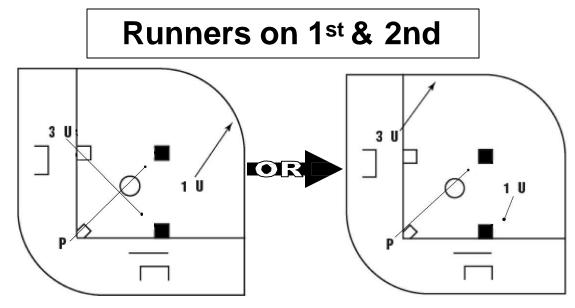
| Runner on First | 1 | 1U has the tag-up at first |
|-----------------------------|---|--|
| Runner on Second | 1 | 1U has the tag-up at second |
| Runner on Third | t | 3U has the tag-up at third |
| Runners on First and Second | 1 | 1U has tag-up at first 3U has tag-up at second |
| Runners on First and Third | 1 | 1U has tag-up at first 3U has tag-up at third |
| Runners on Second and Third | 1 | 1U has tag-up at second 3U has tag-up at third |
| Bases Loaded | 1 | 1U has tag-ups at first & second 3U has tag-up at third |

NOTE: Plate Umpire has no tag-up responsibilities if no umpire chases

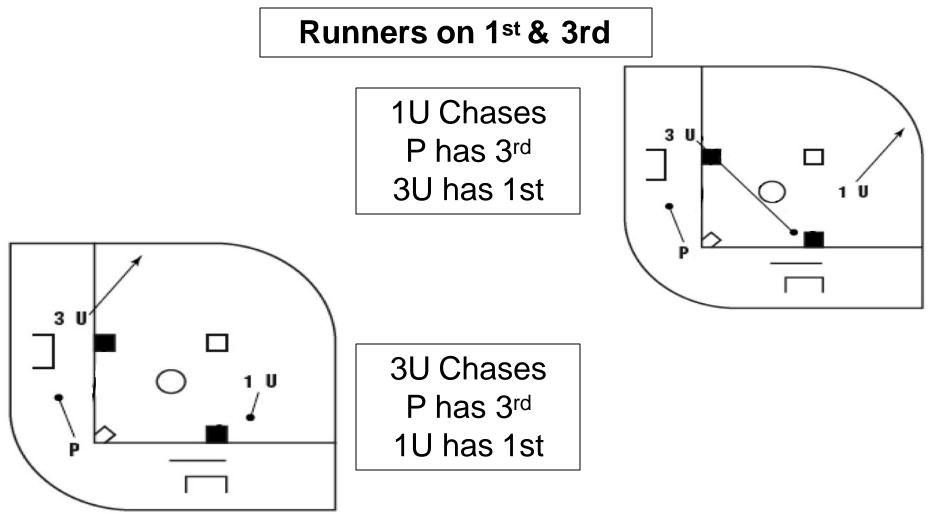








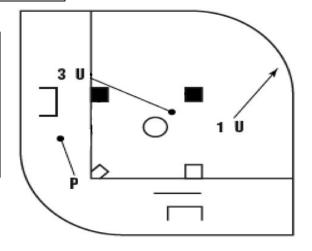
1U chases P has tag-up at 2nd 3U has tag-up at 1st **OR** 3U chases **P** has tag-up at 2nd 1U has tag-up at 1st Runner on 2nd only

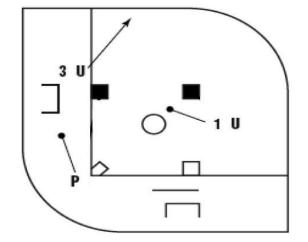


NOTE: 3U NEVER has a tag-up at 3rd if 1U chases

Runners on 2nd & 3rd

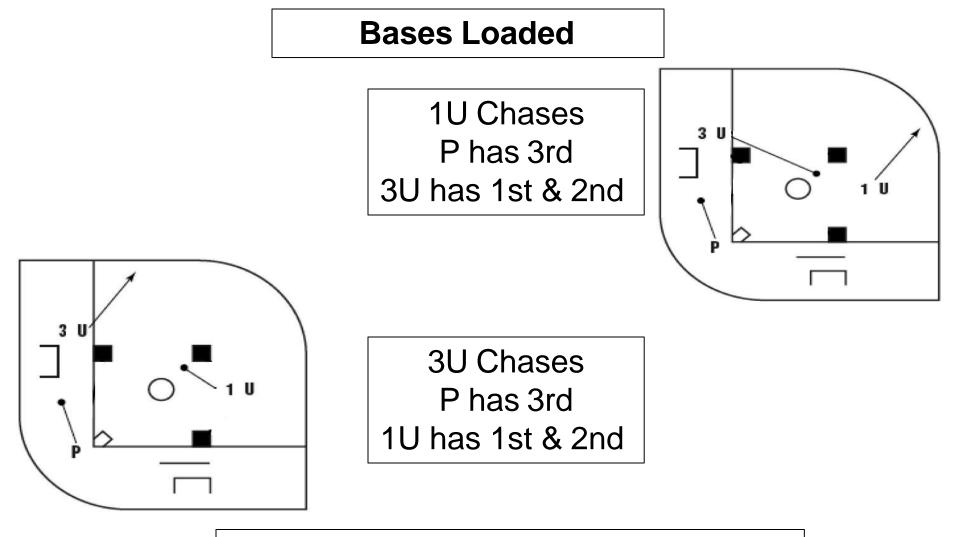
1U Chases P has 3rd 3U has 2nd





3U Chases P has 3rd 1U has 2nd

NOTE: 3U NEVER has a tag-up at 3rd if 1U chases



NOTE: 3U NEVER has a tag-up at 3rd if 1U chases

Between Innings Position

After the third out, 3U brushes off the pitcher's plate, unless 3U chased on the last play, then 1U brushes off the pitcher's plate.

Between innings the base umpires stand about 15 feet off the line in fair territory beyond 1st & 3rd bases at about the grass, facing home plate.

The plate umpire stays 15 to 20 feet from home plate facing the infield on the side of the team entering on defense.